



UD ASME Code Symbol Stamp Pr Available When Specified

Pressure Equipment Directive Available When Specified



HPX PRODUCT FAMILY // SANITARY SOLUTIONS



SANITRX HPX & SANITRX HPX II RUPTURE DISCS

SANITRX HPX & SANITRX HPX II Rupture Discs are semicircular scored reverse acting rupture discs designed specifically for the pharmaceutical, biotech, food and beverage industries. These rupture discs are available to fit between industry standard sanitary ferrules, NA-CONNECT® flanges or SANITRX fittings.

SANITRX HPX & SANITRX HPX II Rupture Discs are shipped in sanitary, environmentally friendly, non-toxic packaging.

Applications

The SANITRX HPX & SANITRX HPX II Rupture Discs can be used in a wide range of sanitary and hygienic applications throughout pharmaceutical, biotech, food, and beverage facilities. The following list is only a small sample of the many ways in which this outstanding rupture disc can be used:

AUTOCLAVES	STORAGE & TRANSPORT VESSELS
BIOREACTORS	MIXING, DRYING, GRANULATING EQUIPMENT
CLEAN STEAM PIPING	WFI VESSELS & PIPING
PROCESS VESSELS	LYOPHILIZERS (FREEZE DRYING)
HEAT EXCHANGERS	CIP & SIP SKIDS AND PIPING
FILTERS	FERMENTERS

Features

- To optimize service life and rupture disc performance, Continental Disc Corporation manufactures and tests each SANITRX HPX and SANITRX HPX II Rupture Disc order for compressible or incompressible relief conditions as required by your application. SANITRX HPX and SANITRX HPX II Rupture Discs manufactured and tested only for compressible (gas/vapor) relief conditions may not function properly in an incompressible (liquid) application. Please state in your specifications and orders if a scenario exists for relief of incompressible media or if relief conditions exist only for compressible media.
- Ideal for liquid or gas/vapor applications.
- The SANITRX HPX is also available with a horizontal tag option.





- Optional fluoropolymer coating is available for corrosion protection on the process and/or vent side of the rupture disc.
- Electropolished surface finishes are available as an option.
- ASME Code Section VIII, Division 1 compliant. National Board Certified K_R flow resistance values: K_{RG} (gas) = 1.13 and K_{RL} (liquid) = 1.60 for SANITRX HPX K_{RG} (gas) = 1.60 and K_{RL} (liquid) = 1.88 for SANITRX HPX II
- For rating, range and tolerance information, please see pages 6-7.

SANITRX HPX BURST PRESSURES //

The following table shows burst pressures available at 72°F (22°C)

	316 SS /	316L SS	HASTELLOY® C		
SIZE	мінімим	MAXIMUM	мінімим	MAXIMUM	
	psig/barg	psig/barg	psig / barg	psig / barg	
1"	25	250	30	250	
25 mm	1,72	17,2	2,07	17,2	
11⁄2"	10	200	20	200	
40 mm	0,689	13,8	1,38	13,8	
2"	10	150	15	150	
50 mm	0,689	10,3	1,03	10,3	
3"	10	100	15	100	
80 mm	0,689	6,89	1,03	6,89	

SANITRX HPX II BURST PRESSURES //

The following table shows burst pressures available at 72°F (22°C)

	316 SS /	316L SS	HASTELLOY [®] C		
SIZE	мінімим	MAXIMUM	мінімим	MAXIMUM	
	psig/barg	psig / barg	psig / barg	psig / barg	
11⁄2"	200	500	200	500	
40 mm	13,8	34,5	13,8	34,5	
2"	150	450	150	450	
50 mm	10,3	31,0	10,3	31,0	
3"	100	175	100	175	
80 mm	6,89	12,1	6,89	12,1	
4"	10	100	10	100	
100 mm	0,689	6,89	0,689	6,89	

Minimum and Maximum pressures are based upon the corresponding minimum and maximum of the manufacturing range at 72°F (22°C).

Minimum and Maximum pressures are based upon the corresponding minimum and maximum of the manufacturing range at 72°F [22°C].

----> FOR E

FOR EVEN LOWER PRESSURES, SEE THE **SANITRX LPX DATASHEET**

GASKETS

face fittings and NovAseptic NA-CONNECT® Flanges. Replacement slotted gaskets are available upon request. Slotted gaskets of the same material and seat type as the original should be used to maintain the original specifications as shown on the rupture disc tag.

Gasket materials shown in the Gasket Materials and Temperatures table (see below) have been tested and are compliant with USP Class VI, Section <88> Biological Reactivity Tests, "In Vivo". PTFE fluoropolymer gaskets are compliant with FDA CFR Title 21, 177.1550. Materials other than PTFE fluoropolymer and steel reinforced PTFE fluoropolymer shown in the Gasket Materials and Temperatures table are compliant with FDA CFR Title 21, 177.2600. All of these gaskets are free of animal and human derivatives, polishing compounds and release agents.

Standard gaskets are designed for use in industry standard ferrules, SANITRX flat

GASKET MATERIALS & TEMPERATURES //

The following gasket materials are readily available. Other materials available upon request.

	EDA COMPLIANT USP CLASS VI COMPLIANT		SERVICE TEMPERATURES				RECOMMENDED FOR USE WITH:		
GASKET MATERIALS	FDA COM	USP CI COMP	MINI ° F	MUM °C	MAXI ° F	MUM °C	SANITARY FITTING CLAMP	MBC® Clamp	NA-CONNECT® HOLDER
Peroxide Cured Silicone	~	~	-80	-62	450	232	~	~	✓
Platinum Cured Silicone	×	 Image: A start of the start of	-80	-62	350	177	✓	~	✓
White VITON®	✓	~	-20	-29	400	204	✓	✓	~
Black VITON®	~	~	-20	-29	400	204	✓	~	✓
White EPDM	~	 Image: A start of the start of	-55	-48	275	135	✓	✓	~
Black EPDM	>	×	-55	-48	300	149	✓	×	✓
PTFE Fluoropolymer	>	~	-40	-40	450	232		✓	\checkmark
Steel Reinforced PTFE Fluoropolymer	~	~	-20	-29	450	232		~	

REPLACEMENT GASKETS

Sanitary slotted replacement gaskets are available for flat face SANITRX (SF) and industry standard (IS) seat types. When replacing gaskets, care must be taken when removing the original gasket, installing the replacement gasket and use of a gasket of the same material and seat type.



SANITARY ACCESSORIES // GASKETS





PART

NUMBER

434480050

434560050

434600050

434620050

434700050

FITTINGS

NOMINAL

SIZE

1"

25 mm

1 1/2"

40 mm

2"

50 mm

3"

80 mm

4"

100 mm

Continental Disc Corporation offers ASME BPE and 3A compliant grooved fittings designed for use with the SANITRX HPX Rupture Disc product family.

NOMINAL

SIZE

1"

25 mm

1 1/2"

40 mm

2"

50 mm

3"

80 mm

۲.

100 mm

"A" in

1.98

50,3

1.98

50,3

2.52

64,0

3.58

90,9

4.68

119

"В"

in

0.87

22,1

1.37

34,8

1.87

47,5

2.87

72,9

3.83

97,3

SPOOL PIECE

"B" "A

WEIGHT

lb

0.41

0,19

0.24

0,11

0.33

0,15

0.64

0,29

1.09

0,49

PART NUMBER

433480050

433560050

433600050

433620050

433700050



DIMENSIONS

"B"

0.85

21,6

1.36

34,5

1.86

47,2

2.86

72,6

3.81

96,8

"C"

1.63

41,4

1.63

41,4

1.63

41,4

2.25

57,2

2.25

57,2

"A"

1.98

50,3

1.98

50,3

2.52

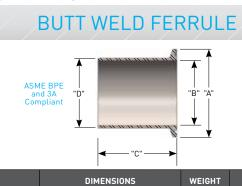
64,0

3.58

90,9

4.68

119



"C'

in

1.75

44,5

1.75

44,5

2.25

57,2

2.25

57,2

2.25

57,2

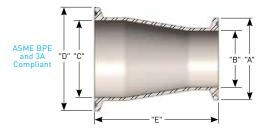
SANITARY ACCESSORIES // FITTINGS





SANITRX HPX II in NA-CONNECT® FLANGES

CONCENTRIC REDUCER



	DIMENSIONS					WEIGHT	
NOMINAL SIZE	"A" in	"B" ⁱⁿ	"C"	"D" in	"E"	lb kg	PART NUMBER
1 ½" x 1"	1.98	0.86	1.36	1.98	3.00	0.40	
40 mm x 25 mm	50,3	21,8	34,5	50,3	76,2	0,18	435560050
2"x 1 ½"	1.98	1.36	1.86	2.52	3.00	0.45	
50 mm x 40 mm	50,3	34,5	47,2	64,0	76,2	0,20	435600050
3" x 2"	2.52	1.86	2.86	3.58	5.00	1.00	
80 mm x 50 mm	64,0	47,2	72,6	90,9	127	0,45	435620050
4" x 3"	3.58	2.86	3.81	4.68	5.13	1.69	
100 mm x 80 mm	90,9	72,6	96,8	119	130	0,77	435700050

NOTE: When using concentric reducers, assure restriction of flow through the reducer is taken into consideration.

NA-CONNECT[®] FLANGES

Sanitary rupture discs also specifically fits within the sanitary clamping design of the NovAseptic NA-CONNECT[®] flanges. This flush-mount holder is becoming increasingly popular in sanitary processing industries because it allows installation of the rupture disc directly against the wall of the vessel to allow for easy cleaning and sterilization.

PERFORMANCE UNDER PRESSURE®

SPOOL PIECE WITH GAUGE TAP

"D"

1.00

25,4

1.50

38,1

2.00

50,8

3.00

76,2

4.00

102

lb

0.23

0,10

0.21

0,095

0.34

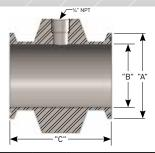
0,15

0.53

0,24

0.90

0,41



DI	MENSIO	NS	WEIGHT	0.07
"A" in	"B" ⁱⁿ	"C" in	lb kg	PART NUMBER
1.98	0.86	3.00	2.84	436483250
50,3	21,8	76,2	1,29	436463250
1.98	1.36	3.00	2.01	436563250
50,3	34,5	76,2	0,91	436363230
2.51	1.86	3.00	2.54	436603250
63,8	47,2	76,2	1,15	436603250
3.58	2.86	3.00	3.59	436623250
90,9	72,6	76,2	1,63	430623230
4.68	3.81	3.00	4.87	(0.700050
119	96,8	76,2	2,21	436703250
	"A" im 1.98 50,3 1.98 50,3 2.51 63,8 3.58 90,9 4.68	"A" in "B" in 1.98 0.86 50,3 21,8 1.98 1.36 50,3 34,5 2.51 1.86 63,8 47,2 3.58 2.86 90,9 72,6 4.68 3.81	"A" "B" "C" in in in 1.98 0.86 3.00 50,3 21,8 76,2 1.98 1.36 3.00 50,3 34,5 76,2 2.51 1.86 3.00 63,8 47,2 76,2 3.58 2.86 3.00 90,9 72,6 76,2 4.68 3.81 3.00	in mm in kg 1.98 0.86 3.00 2.84 1.29 1.29 1.98 1.36 3.00 2.01 1.50 2.51 1.86 3.00 2.54 63.8 47.2 76.2 1.15 3.58 2.86 3.00 3.59 90.9 72.6 76.2 1.63 4.87 4.68 3.81 3.00 4.87

CLAMPS

SANITARY ACCESSORIES // MBC[™] Clamps





The SANITRX HPX Rupture Disc product family is designed for installation directly between sanitary tube 0.D. connections secured in place with a heavy-duty clamp, such as the Continental Disc MBC[™] (Multi-Bolt Clamp) or a Sanitary Fitting Clamp.

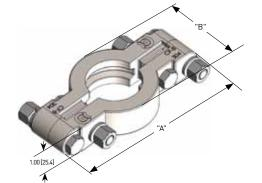
MBC[™] Multi-Bolt Clamp

The MBC is a highly durable sanitary clamping device for securing vessel and piping connections in pharmaceutical, biotech, food, beverage, fine chemical, and other sanitary type environments. The multi-bolt clamp design features four stainless steel bolts and nuts securing a two-piece, cast stainless steel body. This sturdy clamp yields the ultimate in connection integrity, providing a dependable, sure-hold for system fittings and components. An opposed multi-bolt pattern, utilizing four bolts, ensures reliable performance and safeguards your system and personnel from possible damage that could result from the failure and release of a clamp relying on only one or two fasteners. The clamp permits installation of the SANITRX HPX Rupture Disc product family, which feature the innovative, attached 3-dimensional flow tag extending beyond the assembly for easy identification of proper rupture disc orientation.

FEATURES

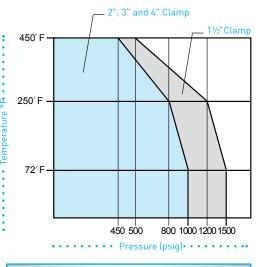
- Solid, cast stainless steel body with multi-bolt pattern for durability and performance under higher pressures and temperatures.
- Bolts, nuts, and lock washers of corrosion resistant 304 SS construction.
- Available in 1" through 4" sizes
- Depending upon size and limitations of complementary components, the clamp can be installed on systems operating at pressures up to 1500 psig (103 barg) or at temperatures up to 450°F (232°C).

MBC SPECIFICATIONS



NOMINAL	DIMEN	DIMENSIONS WEI		CLAMP I OPER PRES	PART	
SIZE	"A" in mm	"B" in mm	lbs kg	@ 70°F psig barg	@ 450°F psig barg	NUMBER
*11⁄2"	5.61	2.71	2.0	1500	500	568560051
40 mm	142	68,8	0,91	103	34,5	300300031
2"	6.11	3.25	2.4	1000	450	568600051
50 mm	155	82,6	1,09	68,9	31,0	30000031
3"	7.12	4.34	3.1	1000	450	568620051
80 mm	181	110	1,41	68,9	31,0	300020031
4"	8.11	5.45	3.4	1000	450	568700051
100 mm	206	138	1,54	68,9	31,0	300700031

MBC clamps, in the size noted, are usable at pressures and temperatures below the appropriate curve



WARNING: The MBC[™] tables and charts represent the maximum pressure and temperature ratings. Standard sanitary gaskets and fittings may not be designed to withstand the maximum pressure and temperature stated. It is the responsibility of the user to verify the maximum pressure and temperature rating of the gaskets, fittings and rupture discs.

* Use 1 ½" (40mm) clamp for 1" (25mm) connection

SANITARY FITTING CLAMP SPECIFICATIONS

Clamps are quick-release, easy to change and allow space for the tag extension to pass through the clamp adjacent to the hinge.



	WEIGHT	CLAMP I		
NOMINAL SIZE	lbs kg	@ 70°F psig barg	@ 250°F psig barg	PART NUMBER
*11⁄2"	0.62	500	300	013560051
40 mm	0,28	34,5	20,7	013360031
2" 50 mm	0.73	450	300	013600051
	0,33	31,0	20,7	013000031
3"	1.0	350	195	013620051
80 mm	0,45	24,1	13,4	013620031
4" 100 mm	1.1	300	150	013700051
	0,50	20,7	10,3	013700051

^{*} Use 1 ½" (40mm) clamp for 1" (25mm) connection

ASME BPE STANDARD

This standard provides requirements applicable to the design of equipment used in the biotech, pharmaceutical and personal care industries including aspects related to sterility and cleanability, materials of construction, dimensions and tolerances, surface finish, material joining and seals.

The standard applies to components in contact with the product, raw materials or intermediates. Systems that are a critical part of the manufacturing process such as water for injection (WFI), clean steam, filtration and intermediate storage may also abide by this standard.

The SANITRX HPX Rupture Disc product family is in compliance with the essential criteria of the ASME BPE standard as follows:

- > CIP and SIP cleanable
- > Withstands temperatures of 130°C where steam sterilization is required
- The standard surface finish meets SF1 (20 Ra microinch) for the SANITRX HPX Rupture Disc product family & the internal surfaces of the ASME BPE compliant sanitary fittings
- The SANITRX HPX Rupture Disc product family gaskets in the Gasket Materials and Temperatures table (see page 18) meet ASME BPE requirements, including full traceability and prohibition of animal derivatives
- Rupture discs and fittings are usually, as a standard, made out of 316L SS material; alternates are available if specified by users
- > Fully traceable materials
- Fittings are marked and packaged in accordance with ASME BPE
- USP Class VI certified gaskets meet all ASME BPE requirements including full traceability and prohibition of animal derivatives

SANITARY PACKAGING

The SANITRX HPX product family of rupture discs are shipped in sanitary, non-toxic environmentally-friendly packaging. Benefits include:

- Plastic packaging eliminates direct contact of the rupture disc with open cell material, such as cardboard or foam, which can carry contaminants or leave particles on the rupture disc.
- Clear packaging provides visibility of the rupture disc tag allowing verification of the rupture disc specification without removal from the package.
- > The plastic package and cardboard carton are recyclable materials.
- Combined with the vertical tag, the new plastic packaging provides a compact, space saving container for the rupture disc.

RELATED PRODUCTS // INDUSTRIAL & SANITARY





SANITARY FITTINGS, CLAMP & RUPTURE DISC

ALARM MONITORS

RELATED PRODUCTS // INDUSTRIAL & SANITARY



Continental Disc Corporation provides two systems for monitoring the burst of a rupture disc, the BDI-FLX® Burst Disc Sensor System and the B.D.I.® Alarm System. Common features include:

- > Detects venting, provides instantaneous notification of the bursting of a rupture disc.
- Signals emergency equipment, control room and/or operating personnel to alter or stop a process.
- > Can be combined with a CDC Alarm Monitor to protect equipment, lives and the environment.

The **BDI-FLX® Burst Disc Sensor System** provides many benefits, which include:

- Allows direct interface to PLC's, DCS (Distributed Control System), alarm monitors or isolating barriers and can provide dry contacts for industrial controls.
- Improved durability:
 - The conductive element is fully encapsulated in corrosive resistant polyimide film
 - The advanced technologies of the sensor strip minimize the risk of damage due to excessive stress beyond recommended bolting load
 - The alignment ring provides a rigid support for the new sensor cable, minimizing cable strain
- Modernized output cable connectors in accordance with IEC 61076-2-101. IP67 rated M12 connector.



FOR MORE INFORMATION ON OUR BDI-FLX[®] BURST DISC SENSOR SYSTEM, PLEASE SEE THE: BDI-FLX[®] BURST DISC SENSOR SYSTEM DATASHEET

The **B.D.I.**[®] **Alarm System** provides many benefits, which include:

- Expanded availability in sizes up to 36" (900mm)
- >Available as integral design to many rupture disc and vent panel products

FOR MORE INFORMATION ON OUR B.D.I. ALARM SYSTEM, PLEASE SEE THE: B.D.I.® ALARM SYSTEM DATASHEET

ENVIRO GUARD® Pipe End Cover

Provide protection of piping, rupture discs, and safety relief valves from unwanted foreign material, rain, insects and/or birds by specifying and installing a ENVIRO GUARD pipe end cover. The ENVIRO GUARD pipe end cover is fabricated from a tough PTFE coated/impregnated fiberglass material suitable for use in harsh environments and temperatures up to 500°F [260°C].



FOR MORE INFORMATION ON OUR ENVIRO GUARD PIPE END COVER, PLEASE SEE THE: ENVIRO GUARD PIPE END COVERS DATASHEET

ISOLATION FROM LEAKAGE

ASME ACCEPTED

Pressure Relief Valves (PRV) can be a significant source of media leakage and emissions. Due to continually tightening government emission standards, small leaks can be more than troublesome...they can be expensive. By isolating the inlet of a PRV with an HPX[®] Rupture Disc, a positive seal is established to minimize leakage and reduce fugitive emissions that can escape through the valve seat.

ISOLATION FROM CORROSION

Depending upon the corrosive nature of an application's process media, maintaining equipment for long-term service can be expensive due to the costs of exotic materials for PRV components or frequent changeouts caused by equipment deterioration. Isolating a PRV with an HPX® Rupture Disc minimizes corrosive effects by preventing continual contact between the PRV's wetted parts and the system media.

ADVANTAGES

- > When in use, HPX® Rupture Discs provide a superior process seal reducing fugitive emissions
- PRV's reclose after an overpressure event, saving process media and allowing operation to continue until the HPX® Rupture Disc can be replaced
- > The HPX[®] Rupture Disc is available in a variety of materials, including 316SS, Alloy 400, Alloy C276 and Tantalum, which allows for the use of less expensive valve materials

A COMPARISON OF OPTIONS HPX® Rupture Disc available in sizes 1"-12" (25mm-300mm						
	PRESSURE RELIEF VALVE	RUPTURE DISC	PRESSURE RELIEF VALVE			
BUBBLE TIGHT*	No	Yes	Yes			
COST	High	Low	Medium			
MAINTENANCE	High	Low	Medium			
ADJUSTABLE	Yes	Fixed Setting	Yes			
RECLOSABLE	Yes	No	Yes			
REUSABLE	Yes	No	Valve is Reusable Rupture Disc Is Not			



*Bubble-Tight (no air bubbles detected with leak detection fluid) Metal-to-Metal Seal

PRESSURE RELIEF VALVE MODEL	ASME CERTIFIED COMBINATION CAPACITY FACTOR (FOR AIR, GAS & STEAM SERVICE)	MINIMUM SIZE
Anderson Greenwood Crosby JOS-E, JBS-E, JOS-H-E	1.000	1" 25 mm
Broady Flow Control 3500	0.999	1" 25 mm
Consolidated Dresser 1900D-2, 1900-30D-2	0.998	1" 25 mm
Consolidated Dresser 1900E-2, 1900-30E-2	0.995	1" 25 mm
Consolidated Dresser ¹ 1900, 1900-30, 1900-35	1.000	1-1/2" 40 mm
Farris 2600, 2600S	0.993	1" 25 mm
LESER 526	1.000	1" 25 mm

FOR MORE INFORMATION, PLEASE SEE THE: RUPTURE DISCS + PRESSURE RELIEF VALVES Brochure

Minimum burst pressure: 15 psig (1.03 barg)

ASME certified CCF values apply to all rupture disc materials

1"-8" HPX holders can be directly coupled with a pressure relief valve. HPX-RH and HPX-PT-RH are not designed to be directly coupled with a pressure relief valve. The 10" (250 mm) and 12" (300 mm) HPX holders require a spool piece when used under a pressure relief valve. (For more details, see the HPX® Rupture Disc Installation Instructions on www.contdisc.com)



PERFORMANCE UNDER PRESSURE®

NOTE: Product parameters are based on United States customary units. Values in metric are provided for reference only.

